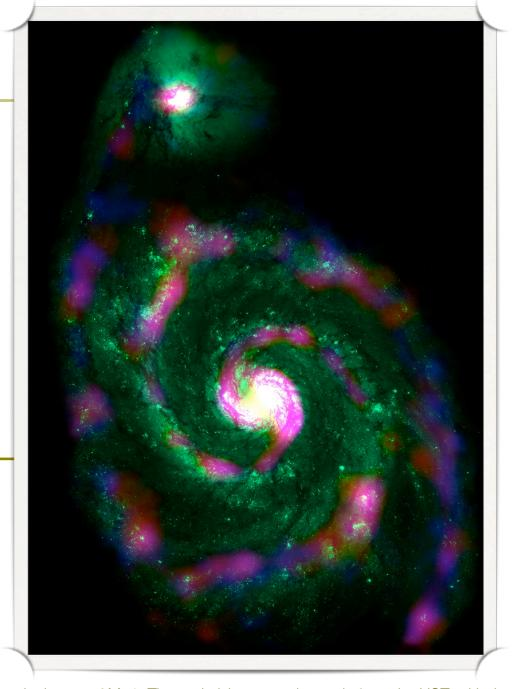


The Potential of SCUBA-2

Antonio Chrysostomou Associate Director JCMT



A colour composite image of M51. The underlying green image is from the HST, with the blue and red regions showing the SCUBA-2 450µm and 850µm emission, respectively.



Outline

Introduction

Some early results from commissioning and JLS Science Verification

Competitiveness of SCUBA-2






Two focal planes for observing the 450µm and 850 µm wavebands simultaneously

5120 pixels in each focal plane unit

- made up of 4 arrays of 32x40 bolometers
- transition-edge superconductors (TES)

Instantaneous field of view of 43 square-arcmin

 maximises the JCMT f-o-v available at the Nasmyth focus



450 µm focal plane unit prior to installation

850 µm focal plane fully sampled, 450 µm focal plane under-sampled

Cryostat cooled to sub-Kelvin temperatures

- cooled to ~ 0.07 K and controlled at ~ 0.1 K
- 4K LHe cold trap has helped maintain extended operation of dilution refrigerator





POL-2 and FTS-2 are ancillary instruments provided for by grant from Canadian Fund for Innovation

will be made available to whole community as common-user instruments

These two instruments on SCUBA-2 make JCMT a unique facility

there is no other competition for these

Both are due to be commissioned during 12A



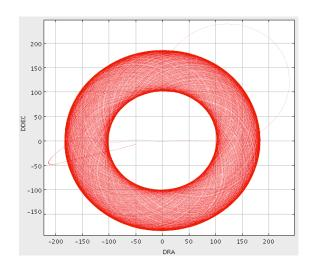


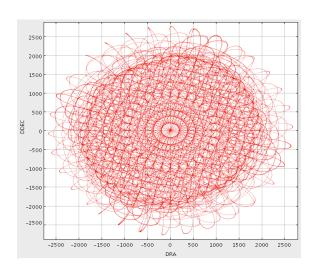
Instrument acceptance was at end of September 2011

• followed by call for 12A proposals

Mapping modes commissioned

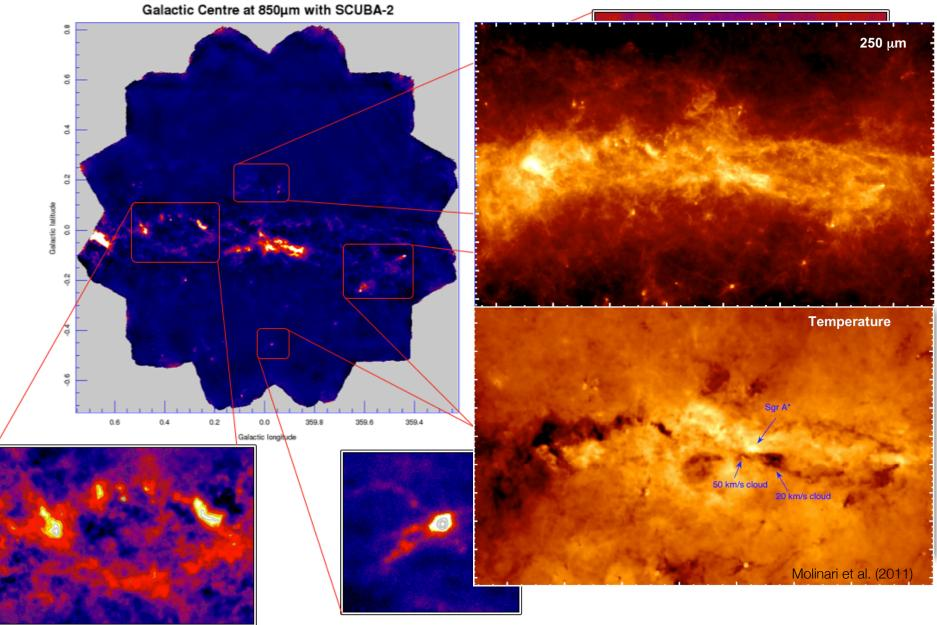
- Daisy ⇒ compact sources
- rotating Pong ⇒ wide field maps (circular field)













http://scuba2.wordpress.com/2011/05/13/postcards-from-the-centre-of-our-galaxy/



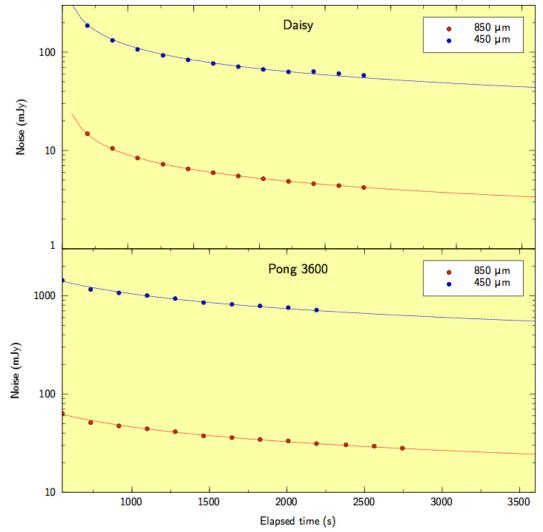
Sensitivities (1 σ 1hr)

Daisy:

- 850 µm ~ 3 mJy in 4" pixels
- 450 µm ~ 42 mJy in 2" pixels

Pong (1-degree):

- 850 µm ~ 25 mJy in 4" pixels
- 450 µm ~ 560 mJy in 2" pixels







The first 'real' SCUBA-2 observers



Mark Swinbank (U. Durham), Isaac Roseboom (U. Edinburgh), Jeff Cox (JAC), David Eden (Liverpool John Moores)





JLS Science Verification

JLS science verification with SCUBA-2 started on Oct 4th (UT)

There were two themes that the teams concentrated on in this first phase

- mapping strategy
- map sensitivity and depth

Teams satisfied that they could still achieve scientifically useful sensitivities with the instrument

- the NGLS team had no data during SV but were given commissioning data of NGC7331 to work with
- SUNSS had no data

Results obtained during SV were fed into the rescoping proposals

There is still work left to do

second phase of SV has started this past weekend

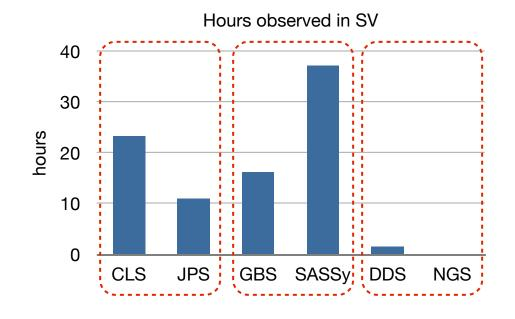




JLS Science Verification

Hours observed

Survey	Hrs		
S2CLS	23.3		
JPS	11		
GBS	16.2		
SASSy	37.2		
SUNSS	1.5		
NGLS	0		
	89.2		



- there were 72 hours available from each 6-night run
- in total, just under 90 hours were observed

Four of the six teams obtained some data, with the NGLS and SUNSS shift totally weathered out

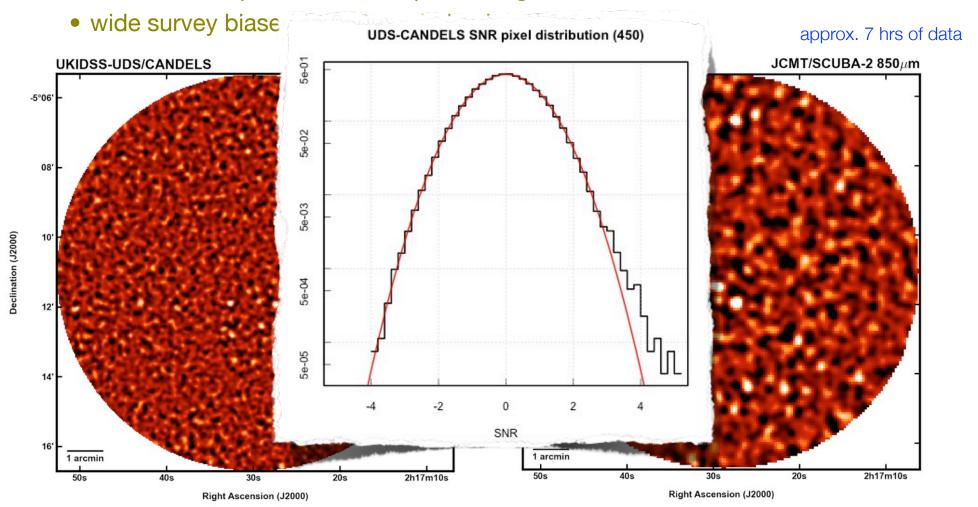




Results: S2CLS

The cosmology survey planned their SV according to weather

• small and deep, biased to 450µm, during band 1 weather

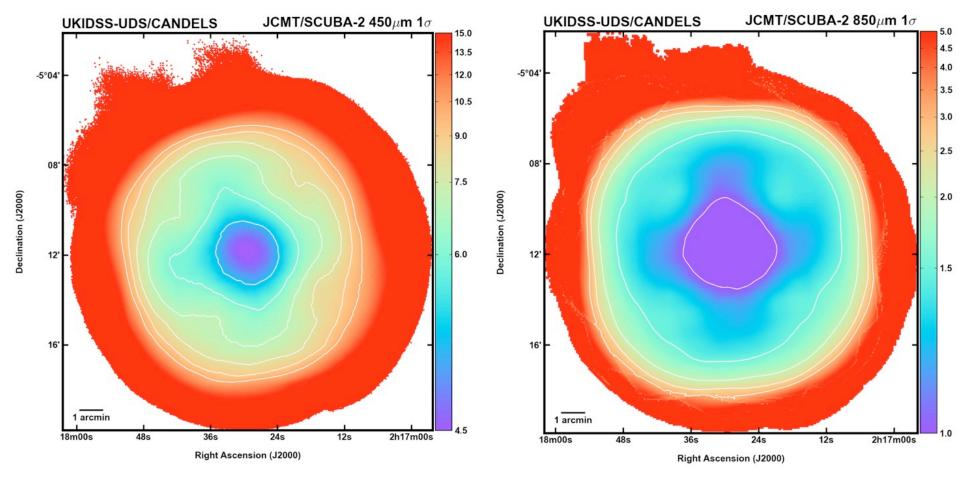




Results: S2CLS

The cosmology survey planned their SV according to weather

- small and deep, biased to 450µm, during band 1 weather
- wide survey biased to 850µm during band 2-3 weather





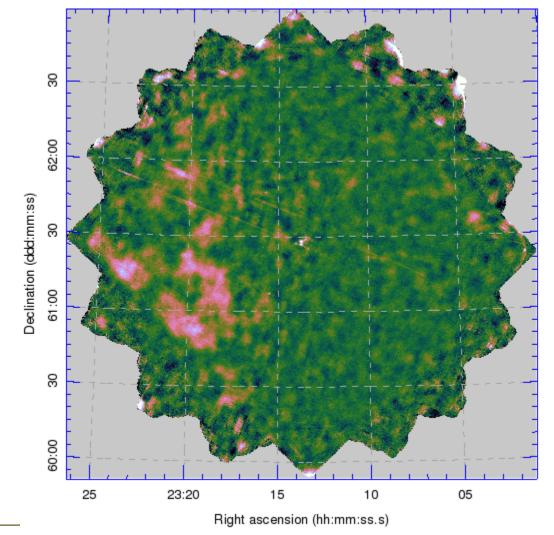
Results: SASSy

SASSy aims to use the available band 4 weather to produce a shallow (30mJy)

survey of the submillimetre sky

 main concern in SV is to develop a mapping strategy that will enable a wide field survey

- a new 2 deg mapping mode was tested and found to work very well
- tests showed that a coadd of 3 maps (~ 2 hrs) achieved the target sensitivity of ~ 30 mJy



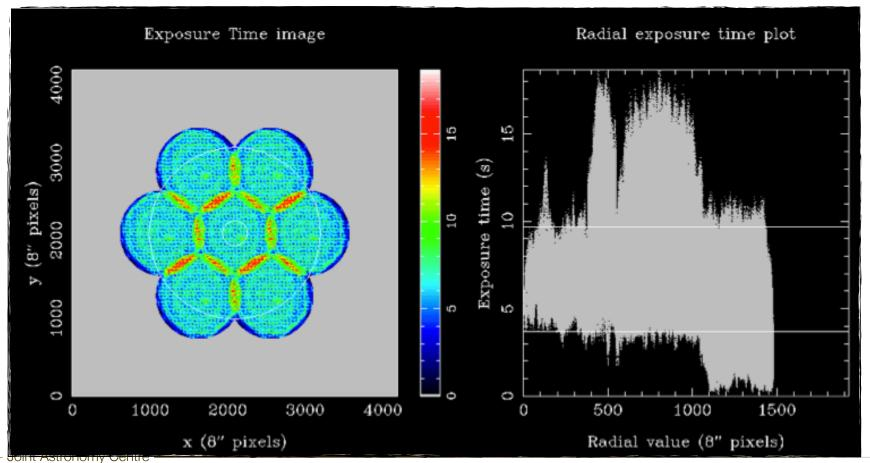





Results: SASSy

SASSy aims to use the available band 4 weather to produce a shallow (30mJy) survey of the submillimetre sky

• a 'closely-packed' tiling strategy w/ 2 deg scans was simulated and then tested







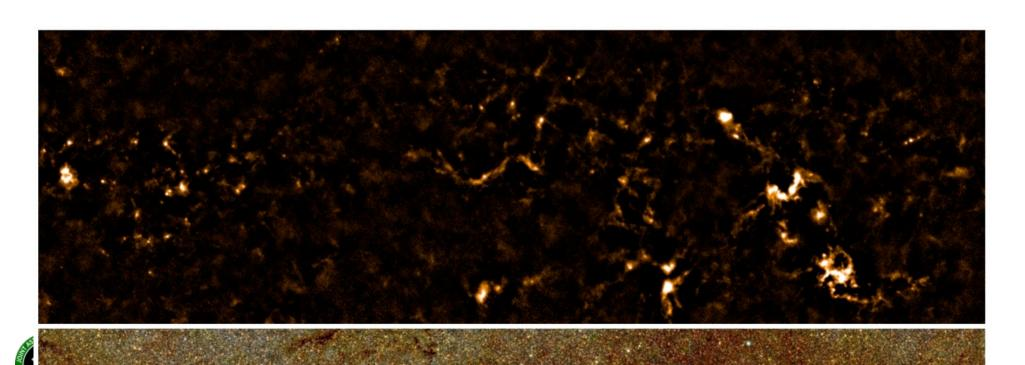


Results: JPS

The aims are to map the inner Galactic plane at 450µm and 850µm

 main concerns where with achieving a scientifically useful sensitivity and tiling strategy

Data taken during commissioning along the Galactic plane centred on $I = 11^{\circ}$






17

Results: JPS

The aims are to map the Galactic plane at 450µm and 850µm





SCUBA-2 850µm emission with UKIRT/WFCAM image.



Results: NGLS

The NGS were weathered out during SV but were given access to data of NGC 7331 that were taken during commissioning

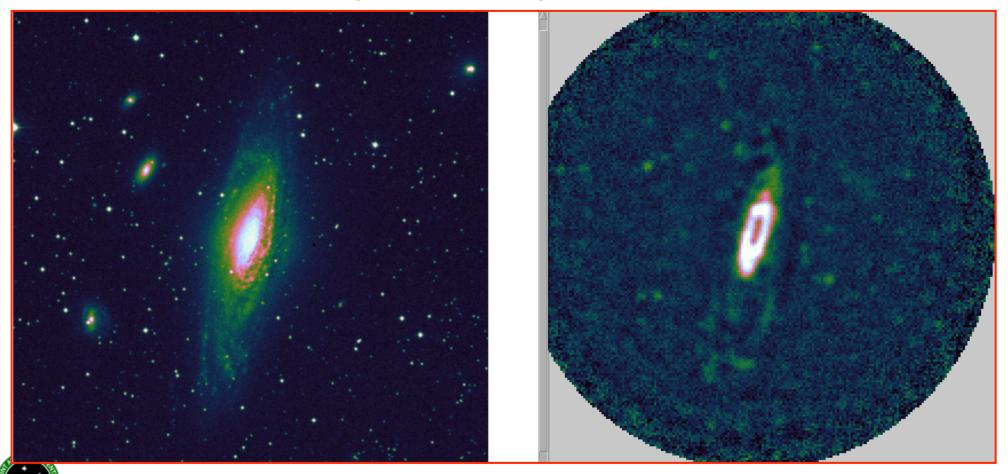
Spitzer Herschel Herschel SCUBA-2 SCUBA-2 Herschel 8µm 250µm 450µm 850µm 350µm 500µm





Results: NGLS

The NGS were weathered out during SV but were given access to data of NGC 7331 that were taken during commissioning




A number of background galaxies detected, some of which do not have optical counterparts



Results: GBS

The GBS team had a productive SV with useful data in band 1 weather






SCUBA-2 450µm image with large scale structure from Herschel 500µm folded in.



Results: GBS

The GBS team had a productive SV with useful data in band 1 weather

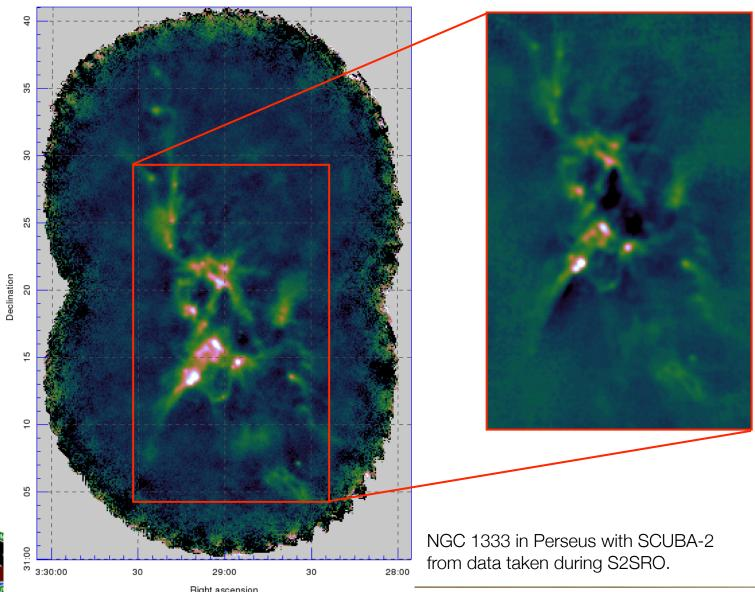


SCUBA-2 450µm image with large scale structure from Herschel 500µm folded in.

Spectral index image from ratio of SCUBA-2 450 μ m image (convolved to 15" beam) with Herschel at 250 μ m. The bright emission should be where the cold material is.



Results: GBS



Right ascension

NGC 1333 from the SCUBA Legacy Catalogue (Di Francesco et al. 2008).



Competitiveness review

Wayne Holland recently compiled a competitiveness review for the JCMT Board

 to determine the competitiveness of SCUBA-2/JCMT over the next few years (up to ~ 2016)

There were three metrics used in this comparison...

- per-detector sensitivity
- mapping speed
- angular resolution

... and they were presented as

- the sensitivity to a given mass of dust
- large area mapping speed relative to SCUBA at 850 μm
- time to map 1 square degree to a given depth

Space-based instruments are not included in the following comparison and only instruments with wavelengths comparable to 450µm and 850µm





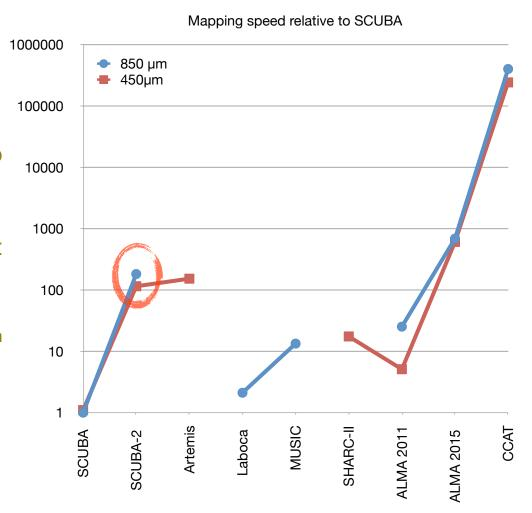
Competitiveness review

Mapping Speed

- SCUBA-2 performs well against any other instrument
- Artemis on APEX only instrument to provide competition at 450µm
- becomes less competitive once ALMA upgraded to full complement of dishes in 2015 and CCAT comes on-line

CCAT numbers based on preliminary design studies of probable first-light instruments

(more later from WSH)

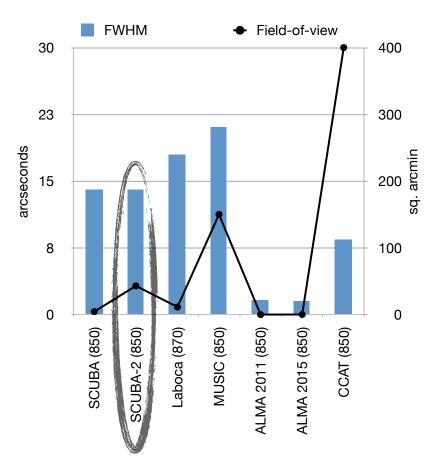


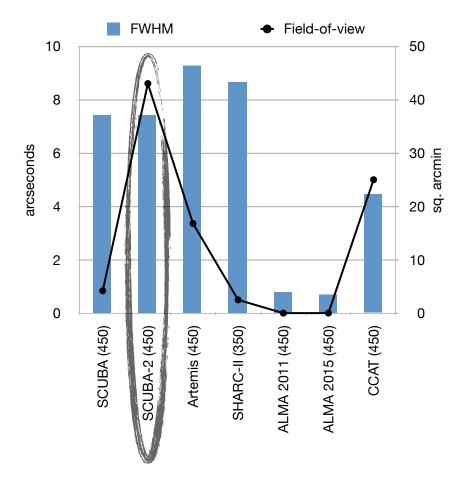




Competitiveness Review

Comparison of the instantaneous field of view and angular resolution









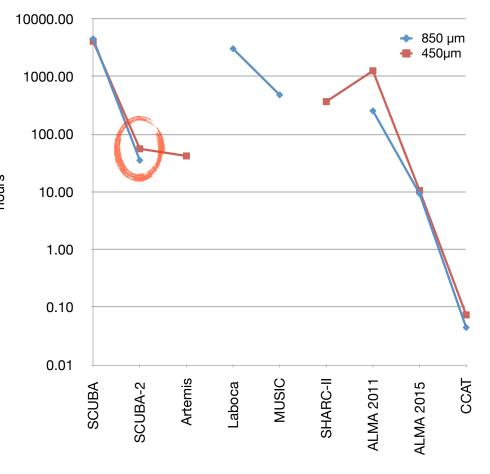
Competitiveness Review

Science goals of any modern submillimetre instrument are to map a large area of sky to good sensitivity

Parameters chosen:

- 1 square degree
- 5 x 850µm confusion limit ~ 2.5 mJy

Comparison shows that SCUBA-2 has a very significant role to play in the next few years and will remain competitive up to 2015 and beyond.







Conclusion

Survey observing with SCUBA-2 has started and initial indications are good

JLS projects have been rescoped and are being considered by JLSRG

Performance against other facilities shows that JCMT/SCUBA-2 will remain competitive for the foreseeable future

• plus, POL-2 & FTS-2 are unique

There is still has a significant role for JCMT/SCUBA-2 to play

 limited competition until much larger facilities such as the fully extended ALMA and CCAT come on line

